




Sima DIAMOND® PRE



REBAR CUTTERS / REBAR BENDERS









Specialised Force Pty Ltd has been operating and expanding throughout Australia since 1982. With the Head office in Sydney, the company now operates in Brisbane, Townsville, Darwin, Adelaide, Melbourne, Perth, Port Hedland and Hobart, with additional support distribution network covering all areas throughout Australia & New Zealand for over 35 years.

Focused Business Areas

CIVIL INFRASTRUCTURE: Rebar/Mesh Bending & Cutting and Metal Punching tools **ELECTRICAL:** Overhead & Underground Power Installation Machinery & Equipment

RAIL: Maintenance, Construction and Safety Equipment MINING: Jacking, Maintenance Tools & Tensioning Devices

OIL & GAS: Flange Maintenance, Alignment, Spreading & Torque Tools INDUSTRIAL: Heavy Load Lifting/Shifting, Maintenance & Safety Equipment

COMMUNICATIONS: Drum Handling Equipment, Rollers & Winches TRANSPORT: Jacks, Presses, Pullers, Repair Kits & Torque Tooling

Your partner in minor to major Civil Infrastructure projects, maintenance or new construction.









Follow us











Index

Page 1	Number
Rebar Bending & Cutting Tool Selection Chart	1-2
DIAMOND®	
Introduction	3
Diamond Cutters	4-7
Diamond Cutters/ Benders	8
Diamond Benders	9-11
Ö Sima	
Introduction	12
Sima Rebar Cutters	13
Sima Rebar Benders	14
Sima Rebar Cutters/Benders	15
Sima Rebar Tiers	16
ARM _®	
Introduction	17
ARM Battery Cutters	17
RAPIDELLT	
Introduction	18
Rapidcut 16	19
Rapidcut 12 / 12L	20
Rapidcut 10C / 10 / 10L	21
Rapidcut 8 / 8L / 8XL	22
Rapidcut 6 / 6I	23

REBAR CUTTING & BENDING TOOL SELECTION CHART

													100			Ш										Ш	
YEILD STRENGTH (N/mm²)	500			650									850														
REBAR SIZE (mm)	13	16	20	25	30	32	35	36	40	45	52	6	8	10	12	13	16	20	25	32	35	40	45	25	32	40	42
										Ç	UTT	ING	TOC	DL		-						16	3 7				
			S. WOL								DIA	MC	ND	3.1		5						141	1				
DC-13LV	4	1								-	A	A31/1/				4											
DC-16W		4	1964														4						BARY)				
DC-20W	1		4															4						1			
DC-20HL	ol 1		5															5					3-00				
DC-25W				5															5								
DC-32WH						5														5	1	À					
DCC-1636HR	1 2	6																									
DCC-2036BLH	Call Try		6	A Sea														11000				10					
BNCE-20/BNCE-20-24V			7									130	900	6				7						15600			
DBC16H		8				11/2				6							1					1					
DBC25X				8																		4		\times			
					10						9	IM/	4				Alle										
CEL-42P	TOY !						13									,	AB				13				13		
CEL-52P						Day 1			13			2	1	1						dan		13					100
CEL-55P			1	NAME OF THE OWNER O			K 22 - 17 -			13								AUG					13			1	3/1/2
COMBI30-36					15	THE P													15			7		15			
COMBI36-52							1-	15				3		4				A.F.	10	15					15		
		75	1	1. 12.	1		-		The same		The same	ARM	1		-	-			16	FILE				A.	-		-
BC16MH230		17														20		图									- 9



Note: The number in the boxes represent the tool page number

This chart is a guide only and the figures may vary

REBAR CUTTING & BENDING TOOL SELECTION CHART

A SECTION OF THE PROPERTY.										- 1	1.8	- 11	9.1								100				
YEILD STRENGTH (N/mm²)				5	00											650							8	50	
REBAR SIZE (mm)	13 1	5 20	25	30	32	35 3	6 4	0 45	52	6	8	10	12	13	16	20	25	32	35	40	45	25	32	40	42
								(CUTI	ING	TO	OL		math.											
									RA	PID	CUT		Si T	i var	1							0			
RAPIDCUT 16	19	9	1											1 4	19	1					H	3000			
RAPIDCUT 12	3 3 3 3								-			100	20	No.		1	Pleas	se see	tool k	olade					
RAPIDCUT 10		100										21				spe	cificat	ions f	or cu	tting	high	a mixt			
RAPIDCUT 8	E A CO	17 1 18								1	22					1		ade n					1		
RAPIDCUT 6	of fig.	b) 17								23		1 11										000	100	Z Filler	
		-						Е	BEND	ING	TO	OL													
									DI	AMO	DND	Aglin		AT SE						No.	ii.	THE		jbs	
DBD-16L	9																								
DBD-25H												0 3				4	9				1				
DBD-25X			10							M.	311				W						1		Sugar		
DBD-32X					10				189							1				3/1/8					
HB-16W	1:	1												Na William				- 2			Alti		X.		
DBR-32HD				n	20													11	1		40				9 18
DBC16H	NAV DE		HALL	41//							0	145		18 16	8					West of the second					
DBC25X			8										14	MAR.					1					11	
/ S S S S S S S S S S S S S S S S S S S		RIME	4117							SIM	Α						A Paris			-		Sept 19			1
DEL-36 / DEL-36-2V						1	4			100					A D	150		14	FILL		7		14		11
DEL-45 / DEL-45-2V								14			44							6		14	-			14	
DEL-52			7											14		2		Lie is			14				14
COMBI30-36	n.	Jan-		4		1	5		TEA N		1				3	B		15	75	1.7			15		
COMBI36-52					- 2				15				9				7				15				15



Note: The number in the boxes represent the tool page number.

This chart is a guide only and the figures may vary



REBAR CUTTERS / REBAR BENDERS

DIAMOND rebar cutters and benders enable you to get the job done quickly, efficiently and safely. It's products range from powerful hand-held tools through portable table units for on-site use to specialised equipment for the production shop.

Specialised Force is the authorised Australian distributor for the DIAMOND range of rebar cutters, rebar benders, hole punches and other tools from Japan. Founded in 1972 these high quality tools are used in a wide range of applications, including rebar manufacturing, precast concrete, construction, metal fabrication, power line construction and many more.

At the heart of each of the hand-held cutters and benders is the time proven Diamond operating system, which uses electrically driven hydraulics to ensure smooth, powerful and fast results. Since DIAMOND originated this concept, continuous development has led to higher output lower weight and even greater toughness and durability.





japan japan

Diamond DC-13LV Electric Rebar



Model	DC-13LV
Max. rebar diameter	13mm
Cutting speed	1.5 sec
Max. tensile strength	650 N/mm ²
Power supply	Single phase mains electricity / Generator
Voltage	230V
Power Input	1020W
Weight	6kg
Dimensions (mm)	380 x 220 x 105

	Accessories for DC-13LV				
1CL003	Cutter Block (23x15x10m	m)			
7CB05022	Cap Screw	Head			
7SW005	Spring Washer (M5)	пеаи			
7CB05015	Cap Screw	Piston			
7SW005	Spring Washer (M5)				

Diamond DC-16W Electric Rebar





Model	DC-16W
Max. rebar diameter	16mm
Cutting speed	2.5 sec
Max. tensile strength	650 N/mm ²
Power supply	Single phase mains electricity / Generator
Voltage	230V
Power Input	1050W
Weight	8kg
Dimension (mm)	460 x 270 x 115

	Accessories for DC-16W		
1C1610	Cutter Block (26x20x10m	m)	
7CB05022	Cap Screw	Head	
7SW005	Spring Washer (M5)	пеаи	
7CB05015	Cap Screw	Piston	
7SW005	Spring Washer (M5)		

Diamond DC-20W Electric Rebar Cutter



Model	DC-20W
Max. rebar diameter	20mm
Cutting speed	3 sec
Max. tensile strength	650 N/mm ²
Power supply	Single phase mains electricity / Generator
Voltage	230V
Power Input	2500W
Weight	10.5kg
Dimension (mm)	500 x 150 x 135

	Accessories for DC-20W					
1C1311	Cutter Block (27x26x12m	m)				
7CB05025	Cap Screw	Head				
7GW005	Spring Washer (M5)	пеаи				
7CB05018	Cap Screw	Piston				
7GW005	Spring Washer (M5)					



Diamond DC-20HL Electric Rebar Cutter



Model	DC-20HL
Max. rebar diameter	20mm
Cutting speed	4 sec
Max. tensile strength	650 N/mm ²
Power supply	Single phase mains electricity / Generator
Voltage	230V
Power Input	1050W
Weight	11.5kg
Dimension (mm)	395 x 112 x 220

	Accessories for DC-20HL			
1C1311	Cutter Block (27x26x12m	m)		
7CB05025	Cap Screw	Head		
7GW005	Spring Washer (M5)	пеац		
7CB05018	Cap Screw	Diston		
7GW005	Spring Washer (M5)	ng Washer (M5)		

Diamond DC-25W Electric Rebar



Model	DC-25W
Max. rebar diameter	25mm
Cutting speed	4 sec
Max. tensile strength	650 N/mm ²
Power supply	Single phase mains electricity / Generator
Voltage	230V
Power Input	2000W
Weight	22kg
Dimension (mm)	525 x 145 x 250

Accessories for DC-25W		
1C1911 Cutter Block (32x28x16mm)		m)
7CGW08025	Cap Screw with Washer (M8)	Head
7CGW08025	Cap Screw with Washer (M8)	Piston

Diamond DC-32WH Electric Rebar

Cutter

Model	DC-32WH
Max. rebar diameter	32mm
Cutting speed	12 sec
Max. tensile strength	650 N/mm ²
Power supply	Single phase mains electricity / Generator
Voltage	230V
Power Input	2000W
Weight	35.8kg
Dimension (mm)	591 x 180 x 272

Accessories for DC-32WH		
1C4171500 Cutter Block (42x34x22mm)		m)
7CB08040	Cap Screw	Head
7GW008	Toothed Washer (M8)	неац
7CB08030	Cap Screw	Piston
7GW008	Toothed Washer (M8)	PISTOII



Diamond DCC-1636HR & DCC-2036BLH Cordless Rebar Cutter





DCC-1636HR

DCC-2036BLH

Model	DCC-1636HR	DCC-2036BLH	
Max. rebar diameter	16mm	20mm	
Cutting speed	2 sec	4 sec	
Max. tensile strength	500 N/mm ²	500 N/mm ²	
Power supply	Lithium ion DC36V	Lithium ion DC36V	
	2.5AH Battery	2.5AH Battery	
Weight	5.65kg (including	9.3kg (including	
	battery)	battery)	
Dimension (mm)	340 x 88 x 262mm	384 x 103 x 274mm	

Model DCC-1636HR(BB) / DCC-2036BLH(BB) includes:
2 x Batteries and 1 x Charger

Accessories for DCC-1636HR		
1CL003 Cutter Block (23x15x10mm)		m)
7CB205022	Cap Screw and Washer (M5X22)	Head
7CB205015	Cap Screw and Washer (M5X15)	Piston

Accessories for DCC-2036BLH		
1C1610 Cutter Block (26x20x10mm)		m)
7CB205025	Cap Screw and Washer (M5X25)	Head
7CB205015	Cap Screw and Washer (M5X15)	Piston

Optional Accessories		
BSL36A18	36V/ 5AH Lithium-ion Battery	
UC18YRSL	230V Hitachi Charger	

BNCE-20 Electric Flush Cut Saw



Model	BNCE-20
Capacity	10-21mm
Voltage	230V
Hertz	50
AMPS	9
Watts	1100
Blade Size	110mm
Blade Type	Tungsten Carbide Tipped
Blade number of teeth	24
Blade kerf	1.6mm
No load RPM	2,000
Depth of cut	21.8mm
Construction type	Double insulated
Dimension	515 x 140 x 99mm
Tool weight	3.5kg

BNCE-20-24V Electric Flush Cut Saw



Model	BNCE-20-24V
Construction type	Battery Powered Tool
Blade size	110 mm - proprietary mounting
Blade type	Tungsten Carbide Tipped (2 ea. Supplied)
Blade number of teeth	24
No load rpm	2,000
Depth of cut	22 mm
Tool length w/ battery	438.2 x 138 x 82.6 mm
Tool weight	3.5kg
Battery	24V Lithium-Ion 6Ah (2 ea. supplied)
Charger	Standard 230V Quick Charger
Charger weight	0.5 kg
Number of cuts / charges	120+ (#5-60 grade Rebar)

- 3 position removable side handle
- Rotating trigger handle that provides the operator with multiple cutting positions and increased manoeuvrability in tight areas
- Unique flush-cutting blade guard that greatly reduces blade exposure and minimal cutting sparks and cut material

Optional Accessories		
RB-BNCE-NH	Blade for BNCE-20 / BNCE-20-24V Electric Flush Cut Saw	







Diamond DBC-16H Rebar Bender/Cutters

Model	DBC- 16H
Max. rebar diameter	16mm
Bending Speed	5.5 sec
Max. tensile strength	500 N/mm ²
Bending angle	Up to 180°
Cutting speed	2.5 sec
Power supply	Single phase mains electricity / Generator
Voltage	230V
Power Input	1050W
Weight	17kg
Dimension (mm)	645 x 165 x 230



Accessories for DBC-16H		
1BC4208000 Cutter Block (23 x 20 x 10mm)		mm)
7CB05015	Cap Bolt M5 x 15	Head
7GW005	Toothed Washer (M5)	неаа
7CB05010	Cap Bolt M5 x 10	Piston
7GW005	Toothed Washer (M5)	Piston


Diamond DBC-25X Rebar Bender/Cutters





Model	DBC- 25X
Max. rebar diameter	25mm
Bending Speed	6 sec
Max. tensile strength	500 N/mm ²
Bending angle	Up to 180°
Cutting speed	5 sec
Power supply	Single phase mains electricity / Generator
Voltage	230V
Power Input	1330W
Weight	129kg
Dimension (mm)	700 x 680 x 440

Optional Accessories	
DBC-25X FOOTSWITCH	Foot Switch
DBC-25X STAND	Stand





Diamond DBD-16L Electric Rebar Bender



Model	DBC- 16H
Max. rebar diameter	16mm
Bending Speed	5.5 sec
Max. tensile strength	500 N/mm ²
Bending angle	Up to 180°
Cutting speed	2.5 sec
Power supply	Single phase mains electricity / Generator
Voltage	230V
Power Input	1050W
Weight	17kg
Dimension (mm)	645 x 165 x 230

Optional Accessories	
DBD-16L FOOTSWITCH	Foot Switch
DBD-16L STAND	Stand

Diamond DBD-25H Electric Rebar Bender



Model	DBD-25H
Max. rebar diameter	25mm
Bending Speed	9 sec/180°
Bending angle	Up to 180°
Max. tensile strength	620 N/mm ²
Power supply	Single phase mains electricity / Generator
Voltage	230V
Power Input	1500W
Weight	97kg
Dimension (mm)	540 x 580 x 440

Optional Accessories	
DBD-25X FOOTSWITCH	Foot Switch
DBD-25H STAND	Stand





Diamond DBD-25X Electric Rebar Bender



Model	DBD-25X
Max. rebar diameter	25mm
Bending Speed	6 sec/180°
Bending angle	Up to 180°
Max. tensile strength	500 N/mm ²
Power supply	Single phase mains electricity / Generator
Voltage	230V
Power Input	1330W
Weight	86kg
Dimension (mm)	490 x 550 x 440

Optional Accessories	
DBD-25X FOOTSWITCH	Foot Switch
DBD-25X STAND	Stand

Diamond DBD-32X Electric Rebar Bender



Model	DBD-32X
Max. rebar diameter	32mm
Bending Speed	8 sec/180°
Bending angle	Up to 180°
Bending Radius	4D
Max. tensile strength	500 N/mm ²
Power supply	Electric Motor 230VAC
Output	2.0 HP
Weight	180kg
Dimension (mm)	590 x 620 x 480

Note: Made to order only

Optional Accessories	
DBD-32X FOOTSWITCH	Foot Switch
DBD-32X STAND	Stand



Diamond HB-16W Electric Rebar Bender





Model	HB-16W
Max. rebar diameter	16mm
Bending Speed	9 sec/135°
Bending angle	Up to 135°
Max. tensile strength	500 N/mm ²
Power supply	Single phase mains electricity / Generator
Voltage	230V
Power Input	1050W
Weight	15kg
Dimension (mm)	585 x 195 x 205

Diamond DBR-32HD Electric Rebar Bender/Straightener



Model	DBR-32HD
Max. rebar diameter	32mm
Bending Speed	12 sec/90°
Bending angle	Up to 140°
Max. tensile strength	650 N/mm ²
Power supply	Single phase mains electricity / Generator
Voltage	230V
Power Input	2000W
Weight	22.8kg
Dimension (mm)	686 x 264 x 210





Born in Spain in the '70s, the brand SIMA has turned over the years into a reference in the light construction machinery industry in Europe. With over 45 years of manufacturing experience, SIMA offers to the construction professionals a range of premium quality Rebar Processing Tools, designed and made in Spain .

SIMA is side to side with those who work with rebar: be it cutting or bending. Specialised Force have a complete range of SIMA benders/cutters to match the most demanding professional needs. Their rebar processing machines supply a high productivity both, on the construction sites and on the rebar workshops. With an impressive and unbeatable durability, SIMA rebar machines will provide long shifts of efficient work on rebar processing for many years. Guaranteed by a rebar market leader.









Sima- CEL Range, Electric Rebar Cutters



Reliable, strong and durable:

Excellent output in intensive rebar jobs, able to work more than 8 hours daily at construction sites or at rebar workshops.

Specially recommended for rental fleets as high profitability, low maintenance running costs and durability, allowing long-term rentals.

Safety Systems:

All CEL shears models are fitted with the compulsory safety systems and devices to comply with all international safety regulations:

- Mechanical safety devices: a shield covers the cutting jaw and blades. It prevents accidental operation as it locks foot and hand control.
- Electrical safety devices: emergency stop and low voltage cut-off device prevent the machine reloading after a supply cut.

Cutting Capacity							
Tensile strength N / 650 mm ² N / 850						nm²	
No. x	1	2	3	1	2	3	
	mm	mm	mm	mm	mm	mm	
CEL 42 P	Ø35	Ø25	Ø16	Ø32	Ø25	Ø16	
CEL 52 P	Ø40	Ø25	Ø16	Ø40	Ø25	Ø16	
CEL 55 P	Ø45	Ø32	Ø22	Ø40	Ø32	Ø20	

Model	CEL 42 F	,	CEL 52 P		CEL 55 P			
Motor Voltage (V)- 3 Phase	230/400	230/400			230/400			
Frequency (Hz) / In (pins)	50 / 4P	50/4P 50/5P		50/4P 50/5P		50 / 5P		
Kw (Hp)	3(4)		4(5.5)		4(5.5)			
Cuts / minute	100		88		50			
Oil capacity (L.)	1.3		1.3		9			
Net weight (Kg.)	391.6		485		666			
Packaging Dimensions L x W x H (mm)	1110 x 7	1110 x 710 x 970		1110 x 710 x 970		1220 x 775 x 1130		

Features and Benefits of the DEL and Combi Range



Interchangeable 4 faced long life cutting blades (set of 2 pcs).



Magneto-thermic ON/OFF



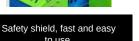
Oil bathed trapezoidal and Helicoidal gears for heavy duty



Lifting hook for easy transportation and shifting.



to use.





Inner components tempered for extended working life.



Heavy cast-iron monoblock chasis.









Sima- DEL Range, Electric Benders



Reliable, strong and durable:

Three models available to meet any rebar production requirements in both, job sites and rebar factories/workshops. Supplied with necessary pins, rollers and mandrels to produce the desired bending angle.

All models of DEL benders are also capable to produce stirrups, spirals and hoops using the optional accessories. Easy low-cost maintenance can be even performed on site by the machine operator.

Safety Systems:

All DEL benders are fitted with the compulsory safety systems and devices to comply with all international safety regulations.

- Mechanical safety devices: Automatic stop when frontal panel door opens or when the upper transparent polycarbonate shield is lifted.
- Electrical safety devices: Fully hermetic control panel, with right/left turn selector, voltage and amperage display and magneto-thermal protection breaker switch.

	Bending Capacity								
Tensile strength	N/	′ 500 m	500 mm ² N / 650 mm ²				N / 850 mm ²		
No. x	1	2	3	1	2	3	1	2	3
	mm	mm	mm	mm	mm	mm	mm	mm	mm
DEL 36	Ø36	Ø26	Ø22	Ø32	Ø24	Ø18	Ø32	Ø22	Ø16
DEL 45	Ø45	Ø32	Ø25	Ø40	Ø32	Ø25	Ø40	Ø26	Ø25
DEL 52	Ø52	Ø36	Ø30	Ø45	Ø34	Ø25	Ø42	Ø32	Ø25

Model	DEL 36 230/400		DEL 36 2V	DE	L 45	DEL 45 2 SP	DE	L 52
Motor Voltage (V) - 3 Phase			230/400	230/400		230/400	230/400	
Frequency (Hz) / In (pins)	50 / 4P	50/5P	50/5P	50 / 4P	50/5P	50/5p	50 / 4P	50 / 5P
Kw (Hp)	3	(4)	4.5 (6.1)	3(4)		4.5 (6.1)	3	(4)
Cycles / minutes (bend/return)	10		10/20	6.5		10/20	6	
Bending capacity 1" & 2" speed			Ø32/ Ø20 mm			Ø40/ Ø25 mm		
Oil capacity (L.)	3	10	10	8.8		8.8	15	
Net weight (Kg.)	355		355	490		490	7	21
Packaging Dimensions L x W x H (mm)		950 x 850	0 x 1050	1	L080 x 1040	0 x 1170	1080 x 1	040 x 1170

Features and Benefits of the DEL Range



Removable panels for easy maintenance access.



Overload magneto-thermal protection switch.



Dirt and water resistant IP65 inductive sensor.



Volts and amps meter control display.



Internally mounted power socket to reduce wear and tear.



Hour meter to help on maintenance controls and rental fleets.



Impact-resistance emergency stop.



Curved protection visor for 360 degree visibility.







Sima- COMBI Range, Combined electric benders and cutters



Complete Package:


The COMBI range is an ideal solution for small to medium rebar contractors and manufacturers, providing full working autonomy in any rebar work, and at a very low cost. One machine, a single investment to do all rebar jobs with a medium production: bending, cutting, stirrups and spirals / hoops.

The most complete package:

- Safety shield with limit switch on shear body and bending table
- Easy low-cost maintenance can be even performed on site by the machine operator.

Model	C	OMBI 30 -	36	COMBI 36-52			
Motor Voltage (V) - 3 Phase	230	/400	230/400				
Frequency (Hz) / In (pins)	50 / 4P	50 / 5P	50 / 5P	50 / 4P	50 / 5P		
Kw (Hp)	3(4)			3(4)			
Cycles / minutes (bend/return)		10	6				
Oil capacity (L.)		10			15		
Net weight (Kg.)	435			721			
Packaging Dimensions L x W x H	950 x 1080 x 1050 108			1080 x 1	290 x 1190		

	Cutting / Bending Capacity																	
		Cutter			Bendei			Cutter			Bender			Cutter			Bender	,
Tensile strength			N / 50	00 mm²	n ² N / 650 mm ²					N / 850 mm ²								
No. x	1	2	3	1	2	3	1	2	3	1	2	3	1	2	3	1	2	3
									n	nm								
COMBI 30/36	Ø30	Ø20	Ø16	Ø36	Ø26	Ø22	Ø25	Ø18	Ø14	Ø32	Ø24	Ø18	Ø25	Ø16	Ø12	Ø32	Ø22	Ø16
COMBI 36/52	Ø36	Ø26	Ø22	Ø52	Ø36	Ø30	Ø32	Ø20	Ø16	Ø46	Ø34	Ø25	Ø32	Ø18	Ø16	Ø42	Ø32	Ø25









Sima- Rebar Tiers STG 45

Technical Specifications					
Code	8534				
Net Weight	2.7 kg				
Gross Weight	7.6 kg				
Tier Dimensions	280 x 300 x 105				
Carry Case Dimensions	485 x 135 x 385				
Wraps x Tie	2 or 3				
Min. Max. Tying	Ø6 - Ø45mm				
Diameter	2x #3 - 2x #6 rebar				
Wire Diameter	0.8 mm / 21 GA				
Wire x Coil	100 m / 330 ft approx.				
Ties x Coil	150 - 115 approx.				
Ties x Charge	up to 5.200 approx.				
Battery	Li - Ion				
Voltage	18.5 V				
Amps	5.0 Ah				
Charging Time	60 min				



- · High Speed Operating
- High Capacity Li-ion Battery (5 Ah)
- High-tech Electronics Inside
- Fast High Quality Ties
- · Quality Materials
- Redesigned Jaws to Increase Endurance
- · Wire Coils Compatibility



Items Included

- Tie machine
- 4 x roll of ties
- 2 x Batteries
- 1 x Charger
- 1 x Carry case



Battery life tester with LED LIGHTS



Easy to use & rugged digital display to set wraps per tie (2 or 3) and tying torque (1 to 10)




optional: extension arm





Arm Sangyo Co. Ltd. is a Japanese-owned and operated company that manufactures a wide range of high quality hand tools, cordless battery tools, and electric power tools. Their range includes swagers, rebar cutters, bolt cutters, wire rope cutters, pliers, cable cutters and assorted hand tools.



ARM SANGYO BC16-MH230 Battery Cutter

Description	Item No.	Weight
Spare Blade	BCCJ-16	0.2
Nickel Metal	FB1430R	0.8
Hydride Battery	ED1430N	0.6
Charger (230V)	UC24YC	1.2

Specifications							
Rebar 500 MPa	Cutting Capacity	Up to 16mm	(Blade RCW60)				
	Motor	14.4V DC mo	tor				
Tool	Output Pressure	108KN					
1001	Size	36cm x 33cm x 9cm (width x height x depth)					
	Weight	7.1 kg (including battery)					
Pattory	Battery	attery Ni-MH 14.4V – 3.0Ah					
Battery	Charging Time	37 minutes					
Battami Chausan	Electrical Input	230VAC					
Battery Charger	Frequency	50/60 Hz					
Rebar Cuts Per	80 x 16mm		125 x 13mm				
Charge	OO X TOIMIN		125 X 15111111				








Cut steel bar, rebar and steel mesh with ease!

Rapidcut pneumatic cutters are lightweight and easy to handle. They require minimal maintenance, reducing down time and making them a very cost-effective tool in demanding applications.



Specialised Force is the authorised Australian distributor for the Rapidcut range of pneumatic mesh, rebar and rod cutters. These tools are used in a wide range of applications in construction and maintenance.





Page 18





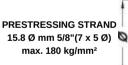




RAPIDCUT 16- PNEUMATIC CUTTER WITH 1660J BLADES

Specifications							
Total weight	18.0 Kg.						
Dimensions	1164 mm long x 278mm high						
Cutting range	Maximum 16mm Ø in steel up to 70 Kg. /mm² Maximum 15.5mm Ø (7x5 Ø) in prestressing strand up to 180 Kg. /mm² (use 1680R blades)						
Cutting velocity	10 cuts per minute						
Air pressure needed	90 - 120 PSI (6—8.5 Bar)						
Air consumption	Approx. 48 litres/cut at 7 Bar						

* Rapidcut 16 Series Cutters are fitted with 1660J cutter heads, which suits rebar and mesh to 686 Mpa (70kg/mm2) yield strength. Typical rebar and mesh sold in Australia is rated at 500Mpa. Please contact your rebar/mesh supplier if in doubt. Cutter heads 1680R are available from stock to fit existing cutters.



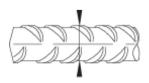


Re f: 1680R

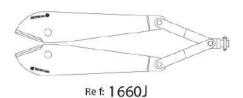
Pre-stressing strand

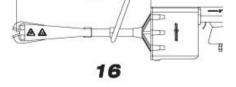


Centre Cut



max. 16 Ø mm max. 70 Kg./ mm²





Pneumatic cutter mod

Rebar and wire mesh

Appropriate Blades

Centre Cut





RAPIDCUT 12- PNEUMATIC CUTTER WITH 1260TM BLADES



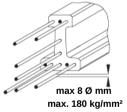
	Specifications
Total weight	10.0 Kg.
Dimensions	645mm long x 260mm high
Cutting range	Maximum 12mm Ø in steel up to 70 Kg. /mm² Maximum 8.0mm Ø high tensile wire up to 180 Kg. /mm² (use 1280TM blades) Maximum 12.5mm Ø (7x4 Ø) prestressing strand up to 180Kg. /mm² (use 1280TS blades)
Cutting velocity	20 cuts per minute
Air pressure needed	90 - 120 PSI (6—8.5 Bar)
Air consumption	Approx. 24 litres/cut at 7 Bar

RAPIDCUT 12L- PNEUMATIC EXT CUTTER WITH 1260TM BLADES

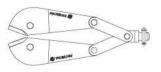


Specifications	
Total weight	12.0 Kg.
Dimensions	945mm long x 260mm high
Cutting range	Maximum 12mm Ø in steel up to 70 Kg. /mm2 Maximum 8.0mm Ø high tensile wire up to 180 Kg. /mm² (use 1280TM blades) Maximum 12.5mm Ø (7x4 Ø) prestressing strand up to 180Kg. /mm² (use 1280TS blades)
Cutting velocity	20 cuts per minute
Air pressure needed	90 - 120 PSI (6—8.5 Bar)
Air consumption	Approx. 24 litres/cut at 7 Bar

* Rapidcut 12 Series Cutters are fitted with 1260TM cutter heads, which suits rebar and mesh to 686 Mpa (70kg/mm2) yield strength. Typical rebar and mesh sold in Australia is rated at 500Mpa. Please contact your rebar/mesh supplier if in doubt. Cutter heads 1280TM, 1260AS and 1280TS heads are available from stock to fit existing cutters.



Pre-stressing strand



Re f: 1280TM

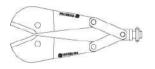
Appropriate Blades

Centre Cut



PRESTRESSING STRAND 12.5 Ø mm 1/2"(7 x 4 Ø) max. 180 kg/mm²

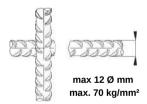
Pre-stressing strand



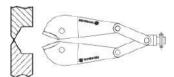
Re f: 1280 TS

Appropriate Blades

Centre Cut



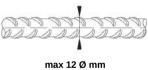
Rebar and wire mesh



Re f: 1260AS

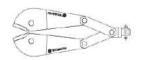
Appropriate Blades

Clipper Cut



max 12 Ø mm max. 70 kg/mm²

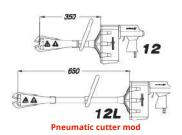
Rebar and wire mesh



Re f: 1260TM

Appropriate Blades

Centre Cut







RAPIDCUT 10C- PNEUMATIC CUTTER WITH 1260TM BLADES



Specifications	
Total weight	7.5Kg.
Dimensions	655mm long x 254mm high
Cutting range	Maximum 10mm Ø in steel up to 70 Kg. /mm² Maximum 6.0mm Ø in high tensile wire up to 180 Kg. /mm² (use 1280TM blades) Maximum 9.5mm Ø (7x3 Ø) in prestressing strand up to 180 Kg. /mm² (use 1280TM blades)
Cutting velocity	40 cuts per minute
Air pressure needed	90 - 120 PSI (6—8.5 Bar)
Air consumption	Approx. 15 litres/cut at 7 Bar

RAPIDCUT 10- PNEUMATIC CUTTER WITH 1260TM BLADES



Specifications	
Total weight	8.0Kg.
Dimensions	755mm long x 254mm high
Cutting range	Maximum 10mm Ø in steel up to 70 Kg. /mm² Maximum 6.0mm Ø in high tensile wire up to 180 Kg. /mm² (use 1280TM blades) Maximum 9.5mm Ø (7x3 Ø) in prestressing strand up to 180 Kg. /mm² (use 1280TM blades)
Cutting velocity	40 cuts per minute
Air pressure needed	90 - 120 PSI (6—8.5 Bar)
Air consumption	Approx. 15 litres/cut at 7 Bar

RAPIDCUT 10L- PNEUMATIC EXT CUTTER WITH 1260TM BLADES




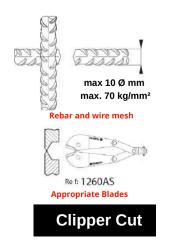
Specifications	
Total weight	8.5Kg.
Dimensions	955mm long x 254mm high
Cutting range	Maximum 10mm Ø in steel up to 70 Kg. /mm² Maximum 6.0mm Ø in high tensile wire up to 180 Kg. /mm² (use 1280TM blades) Maximum 9.5mm Ø (7x3 Ø) in prestressing strand up to 180 Kg. /mm² (use 1280TM blades)
Cutting velocity	40 cuts per minute
Air pressure needed	90 - 120 PSI (6—8.5 Bar)
Air consumption	Approx. 15 litres/cut at 7 Bar


*Rapidcut 10 Series Cutters are fitted with 1260TM cutter heads, which suits rebar and mesh to 686 Mpa (70kg/mm2) yield strength. Typical rebar and mesh sold in Australia is rated at 500Mpa. Please contact your rebar/mesh supplier if in doubt.

Cutter heads1280TM & 1260AS are available from stock to fit existing cutters.















RAPIDCUT 8- PNEUMATIC CUTTER WITH M60L BLADES



Specifications	
Total weight	5.8 Kg .
Dimensions	405mm long x 254mm high
Cutting range	Maximum 8mm Ø in steel up to 70 Kg. /mm² Maximum 5.0mm Ø high tensile wire up to 180 Kg. /mm² (use M80L blades)
Cutting velocity	60 cuts per minute
Air pressure needed	90 - 120 PSI (6—8.5 Bar)
Air consumption	Approx.: 7 litres/cut at 6.5Bar

RAPIDCUT 8L- PNEUMATIC EXT CUTTER WITH M60L BLADES



Specifications	
Total weight	7.2Kg.
Dimensions	805mm long x 254mm high
	Maximum 8mm Ø in steel up to 70 Kg. /mm²
Cutting range	Maximum 5.0mm Ø high tensile wire up to 180 Kg. /mm² (use
	M80L blades)
Cutting velocity	60 cuts per minute
Air pressure needed	90 - 120 PSI (6—8.5 Bar)
Air consumption	Approx. 7 litres/cut at 6.5Bar

RAPIDCUT 8XL- PNEUMATIC EXT CUTTER WITH M60L BLADES



Specifications	
Total weight	8.7Kg.
Dimensions	1005mm long x 254mm high
Cutting range	Maximum 8mm Ø in steel up to 70 Kg. /mm² Maximum 5mm Ø high tensile wire up to 180 Kg. /mm² (use M80L blades)
Cutting velocity	60 cuts per minute
Air pressure needed	90 - 120 PSI (6—8.5 Bar)
Air consumption	Approx. 7 litres/cut at 7 Bar

*Rapidcut 8 Series Cutters are fitted with M60L cutter heads, which suits rebar and mesh to 686 Mpa (70kg/mm2) yield strength. Typical rebar and mesh sold in Australia is rated at 500Mpa. Please contact your rebar/mesh supplier if in doubt. Cutter head M80L are available from stock to fit existing cutters.

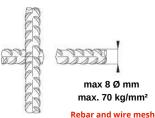


max. 180 kg/mm² **Pre-stressing strand**



Rebar and wire mesh

max 8 Ø mm max. 70 kg/mm²



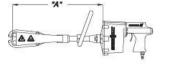


Re f: M80L

Appropriate Blades



Re f: M60L **Appropriate Blades**



LENGTH "A" 8-270; 8L- 670; 8 XL- 870

Pneumatic cutter mod







Re f: M60AS





RAPIDCUT 6- PNEUMATIC CUTTER WITH C80LAP BLADES



Specifications	
Total weight	3.2Kg.
Dimensions	448mm long x 196mm high
Cutting range	Maximum 6mm Ø in steel up to 70 Kg. /mm² Maximum 4mm Ø in high tensile wire up to 180 Kg. /mm²
Cutting velocity	60 cuts per minute
Air pressure needed	90 - 120 PSI (6—8.5 Bar)
Air consumption	Approx. 3.78 litres/cut at 6.5Bar

RAPIDCUT 6L- PNEUMATIC CUTTER WITH C80LAP BLADES



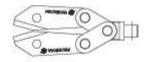
Specifications	
Total weight	3.8Kg.
Dimensions	880mm long x 250mm high
Cutting range	Maximum 6mm Ø in steel up to 70 Kg. /mm² Maximum 4mm Ø in high tensile wire up to 180 Kg. /mm²
Cutting velocity	60 cuts per minute
Air pressure needed	90 - 120 PSI (6—8.5 Bar)
Air consumption	Approx.: 3.78 litres/cut at 6.5Bar

*Rapidcut 6 Series Cutters are fitted with C80LAP cutter heads, which suits rebar and mesh to 686 Mpa (70kg/mm2) yield strength. Typical rebar and mesh sold in Australia is rated at 500Mpa. Please contact your rebar/mesh supplier if in doubt.



max 4 Ø mm max. 180 kg/mm²

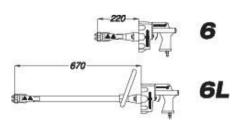
Pre-stressing strand



Re f: C80LAP

Appropriate Blades

Centre Cut

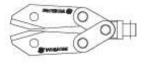


Pneumatic cutter mod



max 6 Ø mm max. 70 kg/mm²

Rebar and wire mesh



Re f: C80LAP

Appropriate Blades

Centre Cut

Specialised Force Partners

DURAPAC

A leading force in high pressure hydraulic tools



World class manufacturer of hydraulic crimping and cutting equipment



A leading manufacturer of cable laying equipment



Industrial and electrical tool company



Portable tools for lifting and pulling loads



Home of torque power, torque multipliers for the perfect torque



World quality tube bending machines



Japanese leader in low pressure breakers, drivers and pumps



The partner you need when moving installing and relocating heavy machines



Japanese quality concrete re-bar preparation tools

Related Equipment



Hydraulic Pump Low Pressure



Hydraulic Post Driver



Hydraulic Breakers



Hydraulic Pump Low Pressure



Hilman ERS Series Deluxe Riggers Kits and Sets





Izumi SH-10 Hydraulic Knockout Punch Driver





QUALITY - SALES- SERVICE- SOLUTIONS

Sydney (HO)

131 WOIDS AVENUE **CARLTON NSW 2218** TEL: (02) 9547 1844 FAX: (02) 9547 2236 sales@specialisedforce.com.au

Melbourne

2/18 SOUTHFORK DRIVE KILSYTH VIC 3137 TEL: (03) 9761 4199 FAX: (03) 9761 4966

vicsales@specialisedforce.com.au

Hobart

22/370-380 CAMBRIDGE ROAD **MORNINGTON TAS 7018** TEL: 0427 423 217 FAX: (03) 9761 4966 tassales@specialisedforce.com.au

Brisbane

2/68 NORTHLINK PLACE NORTHGATE QLD 4013 TEL: (07) 3256 6011 FAX: (07) 3256 6055 qldsales@specialisedforce.com.au

Townsville

2/1 CIVIL ROAD GARBUTT QLD 4814 TEL: (07) 4728 8756 FAX: (07) 4725 4380 ngsales@specialisedforce.com.au

Adelaide

316 SOUTH ROAD RICHMOND SA 5033 TEL: (08) 8352 8866 FAX: (08)83527257 sasales@specialisedforce.com.au

Perth

19 AUGUSTA STREET WILLETTON WA 6155 TEL: (08) 9354 8544 FAX: (08) 9354 8360 wasales@specialisedforce.com

Darwin

4/17 WILLES ROAD BERRIMAH NT 0828 TEL: (08) 8984 4453 FAX: (08) 8984 4390 ntsales@specialisedforce.com.au

Port Hedland

4/13 CAJARINA ROAD WEDGEFIELD WA 6721 TEL: 0417 544 475 FAX: (08) 9354 9360 phsales@specialisedforce.com

specialisedforce.com.au